

## **Environmental Product Declaration**

According to ISO 14025 and EN 15804

## **BLUEDEC<sup>®</sup> AEROGEL INSULATION**


Declaration number

S-P-00725



















# **1** General Information

#### Bluedec B.V.

#### EPD programme holder

The International  $\mbox{EPD}^{\ast}$  System. For more information see www.environdec.com

#### Registration number

S-P-00725

## This Declaration is based on the Product Category Rules:

The International EPD<sup>®</sup> System PCR 2014:13 Version 1.0 for Product Group: Multiple UN CPC Codes, Insulation Materials.

EN 15804 Sustainability of construction works Environmental product declarations Core rules for the product category of construction products.

#### Issue date 18<sup>th</sup> September 2015

Valid to 18<sup>th</sup> September 2020

#### Owner of the Declaration

Aspen Aerogels USA manufacturer of BLUEDEC <sup>®</sup>SL

#### EPD Prepared by

Professor Callum Hill, Renuables. For more information see www.renuables.co.uk

#### Bluedec®

#### Declared product/Declared unit

The declared unit is 1 m<sup>2</sup> of Bluedec SL<sup>®</sup> @ 10mm thickness.Data is reported for Bluedec SL<sup>®</sup> Grey (weight 1.5 kg) and separately for Bluedec ST<sup>®</sup> A2 White (weight 2.0 kg).

#### Scope:

The LCA is based on June 2012-to June 2013 production data for Bluedec <sup>®</sup> SL and ST. This EPD covers information modules A1 to A4 (cradle to delivery at construction site) as defined in EN15804:2012. This EPD is valid for business to business(b2b) communication only.

#### This EPD is valid within the following geographical area: Europe

#### PCR review conducted by:

The Technical Committee of the International EPD System. Chair: Massimo Marino. Contact via info@environdec.com

## EPDs of construction products may not be comparable if they do not comply with EN 15804.



## 2 | Product

#### 2.1 | Company Description


Aspen Aerogels (www.aerogel.com) supplies reinforced, flexible aerogel insulation products that provide up to five times the thermal performance of traditional insulation materials. Aspen's aerogel insulation delivers thermal and other benefits that enable customers to conserve energy and to save money. Aspen's products are used in many industries including oil and gas production and processing, LNG transportation and storage, building and construction, outdoor apparel, appliances, transportation and aerospace.

Headquartered in Northborough, Mass., Aspen manufactures Bluedec<sup>®</sup> SL en ST-A2 line of products at its East Providence, R.I., facility.

In 2012 Aspen Aerogels was inducted into the Space Technology Hall of Fame, recognizing the company's commitment to the development of mission critical insulation solutions for the space sector.

#### 2.2 | Product Description

Bluedec SL <sup>®</sup> is an ultra-high performance, fibre reinforced, silica aerogel blanket thermal insulation. Bluedec SL<sup>®</sup> combines the outstanding insulating power of air trapped in a nano-porous silica foam matrix with a robust fibre reinforced blanket form.



Bluedec<sup>®</sup> is water vapour permeable, yet highly hydrophobic and is manufactured in roll form in 5mm and 10mm thicknesses.

This EPD applies to  $1m^2$  of Bluedec SL<sup>®</sup> 10mm thickness for the Grey product and the Bluedec ST <sup>®</sup> A2 product.

#### 2.3 | Application

Bluedec<sup>\*</sup> is intended for use as a primary or secondary thermal insulation in:

- Walls internal & external
- Floors screed & floating
- Ceilings flat & sloped
- Roofs, terraces & balconies
- Services, pipework, ducting etc.

In each case, where it is not exposed to wetting or weathering.

Bluedec SL<sup>®</sup> can also be used as a highly effective treatment to address thermal bridges in a variety of construction applications.

Bluedec SL<sup>®</sup> may be used in single layers or assembled into engineered laminations as necessary to deliver target R values.



Bluedec<sup>®</sup> is suitable for use as a thermal performance upgrade in new, modern and historic buildings.



# 2.4 | Technical data Standards and Certification

European Technical Approval, ETA 11\_0471 governs the use of Bluedec<sup>®</sup> as a thermal insulation in various Building and Construction applications.

#### Construction data

Characteristic	Value	Unit
Calculation value for thermal conductivity - $\lambda_{\text{D}}\text{EN}$ 12667	0.015	W/(mK)
Water vapour diffusion resistance factor EN 12086	5	-
Water vapour diffusion equivalent air layer thickness	0.05	m
Euro Fire Class EN 13501-1	C-s1-d0	
Gross density (Bluedec® grey) Gross density (Bluedec ST® A2)	150 200	kg/m <sup>3</sup>
Compressive strength $\sigma$ EN 826	σ <sub>10</sub> >80	kPa
Upper Service Temperature	+200	°C

#### Certifications

Bluedec SL – ST-A2<sup>®</sup> is manufactured under an ISO 9001:2008Quality Management System.

2.5 | Placing on the market/application rules

Bluedec SL<sup>®</sup> is intended to provide a minimum 50 year service life provided that the conditions laid down in sections 4.2, 5.1 and 5.2 of the European Technical Approval 11\_0471 relating to packaging, transport, storage, installation, use, maintenance and repair are met.

As with any insulation upgrade/application, a risk assessment should be performed to determine suitability of Bluedec<sup>®</sup> for the intended application. An enhanced data set for Bluedec hygro-thermal characterization is available on request.

#### 2.6 | Delivery Status

Bluedec<sup>®</sup> is supplied in roll format, approximately 45m<sup>2</sup> to 75m<sup>2</sup> per roll for 10mm material (also available in 150m<sup>2</sup> for 5mm).

Each roll is approximately 1.45m wide. Rolls may be crated for individual or air shipment or stretch-wrapped for group shipment.

#### 2.7 | Base materials/Ancillary materials

Material	Part
Silica	40 - 55
PET/glass fibre*	20 - 45
Additives	0 - 15
Total	100%

#### \*Bluedec ST<sup>®</sup> A2 - Glass Fibre only

No additives used are classified as substances of concern but as proprietary information they are not listed specifically.

#### 2.8 Manufacture

Bluedec SL<sup>®</sup> combines the outstanding insulating properties of air trapped in a nano-porous foam matrix with a robust fibre reinforced blanket form.

The aerogel preparation is added to the textile batting resulting in a homogenous aerogel distribution. The aerogelised blanket is then subjected to additional proprietary process steps before preparation and shipping.

The main process steps are highlighted in the flow diagram below.



Production Process

# 2.9 | Environment and health during manufacturing

The Aspen Aerogel plant at East Providence operates using an Environmental Management System.

## 2.10 | Specific Health and Safety Information

The aerogel component of Bluedec SL<sup>\*</sup> is synthetic amorphous (non-crystalline) silica with 97% of particles larger than 45µm. Only the pores are nano-scale.

Wearing of the following personal protective equipment (PPE) while working with Bluedec<sup>®</sup> is recommended.

- Safety Eyeglasses
- P100 or equivalent respirator
- Gloves

There is no associated health risk from ingestion or absorption through the skin, however some may find the use of a barrier cream and or wearing of suitable gloves and clothing more comfortable. There is no specific requirement beyond normal site hygiene practices for washing of hands before meals.

Bluedec<sup>®</sup> dust is extremely hydrophobic, use soap when washing. Work-wear can be laundered as normal. For further information refer to the Bluedec<sup>®</sup> Safety Data Sheet.

## 2.11 | Product processing/Installation General

#### Cutting

Bluedec<sup>®</sup>, in blanket or laminate form can be cut and shaped with a variety of commonly used construction tools. Best results can be achieved with the following hand and machine tools and applying light compression to the work piece.

Hand	Machine
Ceramic Knife	Tungsten Carbide tipped rotary saw
Heated Knife	Angle Grinder

It is not recommended to use a hand saw or jig saw when cutting  $\mathsf{Bluedec}^{\circledast}.$ 

#### Fixing

Where required, Bluedec<sup>\*</sup> should be secured tightly to the substrate using appropriate mechanical fixings. The Bluedec<sup>\*</sup> layer should be butted tightly to ensure continuity of thermal performance and avoid thermal looping. Bluedec<sup>®</sup> has excellent tensile strength parallel to the blanket face. However Bluedec<sup>®</sup> should be mechanically fixed especially where perpendicular/transverse loading is expected.

The type and length of mechanical fixings should be selected according to local fire standards and should be of polymer and/or stainless steel construction to minimize point thermal bridging

#### Decoration

Bluedec<sup>®</sup> can be finished with a tough impact layer suchas

- Gypsum
- Wood Fibre board
- Magnesium Silicate Board
- Calcium Silicate Board
- Cement Fibre board

It is possible to directly plaster the following finishes on to Bluedec<sup>\*</sup> (surface priming may be required)

- Lime
- Gypsum
- Clay
- Sand & Cement
- Polymer modified coatings

The finish will generally require a mechanically fixed reinforcing mesh to support the weight of the render or plaster. It is recommended to prepare a test area in advance, consult with system designer first.

The thickness of the primer/finishing coat should follow manufacturers' recommendations; it is strongly advisable that the installer should test an area of Bluedec<sup>\*</sup> for adhesion/drying time before addressing the main work area.

#### 2.12 | Packaging

Bluedec<sup>\*</sup> is supplied in roll format, wrapped in a recyclable stretch film or in a wooden crate. Packaging canbe recycled through existing site waste streams.

#### 2.13 | Condition of use

Products containing Bluedec\* should be stored in a clean, dry and protected environment.

If material has to be stored in an outdoor setting, it should be placed on pallets and thoroughly covered with a waterproof tarp or plastic sheeting.

Bluedec<sup>®</sup>, in composite panel or roll form should be stored in its protective packaging until required. Preventdirect exposure to the weather.

#### 2.14 | Environment and health during use

Wearing of the following personal protective equipment

(PPE) while working with Bluedec<sup>®</sup> is recommended:

- Safety Eyeglasses
- P100 or equivalent respirator

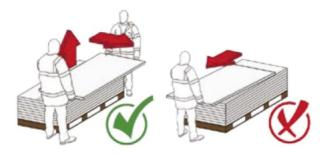
There is no associated health risk from ingestion or

absorption through the skin however some may find the use of a barrier cream and wearing of suitable gloves or

clothing more comfortable.

There is no specific requirement beyond normal site hygiene practices for washing of hands before meals.

Bluedec<sup>®</sup> offcuts can be reused on site or retained forlater use in thermal bridging applications.



Bluedec<sup>\*</sup> containing products are delivered to site on pallets/in rolls with labels identifying the product name and dimensions. Bluedec<sup>\*</sup> weighs approx. 1.5 kg / m<sup>2</sup> and Bluedec<sup>\*</sup> ST-A2 weighs 2.0 kg / m<sup>2</sup>, of 10mm, according to the final composition more than one person may be required to lift. Refer to local site safety risk assessments and safe systems of work.

#### 2.15 | Reference service life

ETA 11\_0471 assumes a working life of 50 years for Bluedec<sup>®</sup> if stored and used appropriately.

#### 2.16 Extraordinary effects

#### Fire

Bluedec<sup>®</sup> is classified as C,s1,d0 according to EN 13510-1

Name	Value
Building material class	C
Burning droplets	d0
Smoke gas development	s1

Bluedec<sup>®</sup> does not contain any substances which have to be classified as dangerous according to Directive 67/548/EEC and Regulation (EC) No. 1272/2008 and/or listed in the "indicative list on dangerous substances" of the EDGS – taking into account the installation conditions.

Bluedec carries an M1 certificate from the FinnishInstitute of Occupational Health. – report 120820

Bluedec<sup>\*</sup> does not contain any substances listed in annex14 of REACH.

#### Water

Bluedec<sup>®</sup> is water vapour permeable ( $\mu$ =5), hydrophobic

and non-capillary active.

Bluedec<sup>®</sup> is inert and is not expected to release any substances when subjected to unforeseen exposure to water.

#### Mechanical destruction/damage

Bluedec<sup>\*</sup> should be protected from impact or foot traffic during installation to avoid damage to the insulation performance.

Use of unsuitable cutting tools and/or rough handling onsite may cause the insulation layer to release aerogel dust. This dust is not injurious to human health but can be uncomfortable in enclosed, poorly ventilated working environments.

#### 2.17 | Re-use phase

Bluedec<sup>\*</sup> is generally installed mechanically and can be recovered for secondary use or recycling. Offcuts can be retained for use in thermal bridging applications or processed into loose-fill insulation with or without the fibrous textile element.

#### 2.18 Disposal

Bluedec\* can be mechanically recycled into its main component parts

- Polyester/Glass Fibre
- Silica Aerogel

Waste channels exist for the textile component while the silica component can re-used as a particulate insulation in loose fill, mortars, renders, paints etc.

The silica aerogel component of Bluedec<sup>\*</sup> is inert and canbe introduced to landfill.

#### 2.19 | Further Information

Additional product information, characterization data, hygro-thermal risk assessments and case studies are available. Application guidelines and detail drawings are also available on request.

All enquiries to info@bluedec.nl

# 3 | LCA: Calculation rules

#### 3.1 Declared unit

The declared unit is 1  $m^2$  of Bluedec  $SL^{\ast}$  of thickness 10 mm.

Name	Value	Unit
Declared unit	1	m²
Gross density (Grey)	150	kg/m <sup>3</sup>
Gross density (White ST-A2)	200	kg/m <sup>3</sup>

#### 3.2 | System boundary

The LCA addresses the life cycle stages from cradle to delivery at construction site in Europe. This includes stages A1 – A3 and A4 as per EN 15804.

#### 3.3 | Estimates and assumptions

Primary data was gathered from the East Providence production site in the USA for 2012/13. A site visit was made in July 2013.

#### 3.4 | Cut-of criteria

All known raw material inputs are included in the study.

#### 3.5 | Background data

All primary data was provided by Aspen Aerogel Inc. All secondary data was retrieved using SimaPro software using Ecoinvent 2.2 (2010) and ELCD databases.

#### 3.6 Data quality

Primary data was gathered for a 12-month period during the years 2012-2013 for the Aspen Aerogel production facility in East Providence, Rhode Island, USA. Current Ecoinvent and ELCD databases have been used for other relevant background data.

#### 3.7 | Period under review

The data is representative of the manufacturing processes of 2012-2013.

#### 3.8 Allocation

Allocation has been based on product specific data. Where this is not possible, e.g. in the case of energy allocations, then this has been made on the basis of a mass allocation.

#### 3.9 Compatibility

A comparison or an evaluation of EPD data is only possible where EN15804 has been followed, the same building context and product-specific characteristics of performance are taken into account, and the same stages have been included in the system boundary.

# 4 | LCA: Scenarios and additional technical information

The underlying LCA comprises the compulsory modules A1-A3 and also includes transport to a building site in Europe from the USA production facility. Modules A4-D do not form part of the analysis. Two Bluedec<sup>®</sup> products have been analysed (White/Grey, A2). The gross density of the Bluedec<sup>®</sup>Grey product is 150 kg/m<sup>3</sup> and that of the Bluedec<sup>®</sup> White ST-A2 product 200 kg/m<sup>3</sup>. The declared unit is 1 m<sup>2</sup> of 10 mm thickness of Bluedec<sup>®</sup> product.

#### Transport to the building site (A4)

Parameter	Value	Unit
Transport distance production site to port (USA)	100	km
Transport distance USA to Europe	5600	km
Transport distance within Europe	400	km

## 5 | LCA: Results

#### Description of the system boundary (X = Included in LCA, MNA = Module Not Assessed)

F	roduct S	tage		ruction tage		Use Stage				End of Life Stage				Benefits and loads beyond the system boundary		
Raw material supply	Transport	Manufacturing	Transport	Construction-Installation process	Use	Maintenance	Repair	Replacement <sup>(1)</sup>	Refurbishment <sup>(1)</sup>	Operational energy use	Operational water use	De-construction demolition	Transport	Waste processing	Disposal	Reuse-recovery Recycling potential
A1	A2	A3	A4	A5	B1	B2	В3	B4	B5	B6	Β7	C1	C2	С3	C4	D
×	×	×	×	MNA	MNA	MNA	MNA	MNA	MNA	MNA	MNA	MNA	MNA	MNA	MNA	MNA

## LCA Results of Bluedec<sup>®</sup> White/Grey

#### Environmental impacts

(Per 1 m<sup>2</sup> of Bluedec<sup>®</sup> White/Grey)

Parameter	Unit	Product Stage	Construction Stage	Use Stage	End of Life Stage	Total
Global warming potential	$kg CO_2 eq$	1.23E+01	1.80E-01	n/a	n/a	1.25E+01
Ozone depletion potential	kg CFC 11 eq	3.39E-06	2.50E-08	n/a	n/a	3.42E-06
Acidification potential	kg $SO_2$ eq	5.81E-02	2.29E-03	n/a	n/a	6.03E-02
Eutrophication potential	kg (PO₄) <sup>3-</sup> eq	5.94E-03	2.66E-04	n/a	n/a	6.20E-03
Photochemical ozone creation potential	kg ethene eq	4.08E-03	7.70E-05	n/a	n/a	4.16E-03
Abiotic depletion potential (elements)	kg Sb eq	4.87E-05	1.99E-07	n/a	n/a	4.89E-05
Abiotic depletion potential (fossil fuels)	MJ	9.13E+01	2.79E-01	n/a	n/a	9.16E+01

#### Resource use

#### (per 1 m<sup>2</sup> of Bluedec<sup>®</sup> White/Grey)

Parameter	Unit	Product Stage	Construction Stage	Use Stage	End of Life Stage	Total
Renewable primary energy excluding renewable primary energy resources used as raw materials	MJ	1.39E+01	3.07E-02	n/a	n/a	1.39E+01
Renewable primary energy resources used as raw materials	MJ	3.68E+00	1.97E-03	n/a	n/a	3.68E+00
Total use of renewable primary energy resources (primary energy and primary energy resources used as raw materials)	MJ	1.76E+01	3.26E-02	n/a	n/a	1.76E+01
Non-renewable primary energy excluding non-renewable primary energy resources used as raw materials	MJ	2.39E+02	2.92E+00	n/a	n/a	2.42E+02
Non-renewable primary energy resources used as raw materials	MJ	0.00E+00	0.00E+00	n/a	n/a	0.00E+00
Non-renewable primary energy sources (primary energy and primary energy sources used as raw materials)	MJ	2.39E+02	2.92E+00	n/a	n/a	2.42E+02
Secondary material	kg	0.00E+00	0.00E+00	n/a	n/a	0.00E+00
Renewable secondary fuels	MJ	1.06E-01	8.71E-04	n/a	n/a	1.07E-01
Non-renewable secondary fuels	MJ	0.00E+00	0.00E+00	n/a	n/a	0.00E+00
Use of net fresh water	m³	6.79E-02	5.79E-04	n/a	n/a	6.85E-02

#### Waste categories (per 1 m<sup>2</sup> of Bluedec<sup>®</sup> White/Grey)

Parameter	Unit	Product Stage	Construction Stage	Use Stage	End of Life Stage	Total
Hazardous waste disposed	kg	9.14E-02	0.00E+00	n/a	n/a	9.14E-02
Non-hazardous waste disposed (total for life cycle inc. installation materials)	kg	5.96E-03	0.00E+00	n/a	n/a	5.96E-03
Radioactive waste disposed	kg	0.00E+00	0.00E+00	n/a	n/a	0.00E+00

#### Output flows

#### (per 1 $m^2$ of Bluedec<sup>®</sup> White/Grey)

Parameter	Unit	Product Stage	Construction Stage	Use Stage	End of Life Stage	Total
Components for re-use	kg	0.00E+00	0.00E+00	n/a	n/a	0.00E+00
Materials for recycling	kg	0.00E+00	0.00E+00	n/a	n/a	0.00E+00
Materials for energy recovery	kg	1.96E-02	0.00E+00	n/a	n/a	1.96E-02
Exported energy	MJ	0.00E+00	0.00E+00	n/a	n/a	0.00E+00

### LCA Results of Bluedec<sup>®</sup> White/Grey

#### Environmental impacts (per 1 m<sup>2</sup> of Bluedec<sup>°</sup> A2)

Parameter	Unit	Product Stage	Construction Stage	Use Stage	End of Life Stage	Total
Global warming potential	kg $CO_2 eq$	1.28E+01	2.41E-01	n/a	n/a	1.30E+01
Ozone depletion potential	kg CFC 11 eq	2.74E-06	3.33E-08	n/a	n/a	2.77E-06
Acidification potential	$kg SO_2 eq$	6.52E-02	3.06E-03	n/a	n/a	6.83E-02
Eutrophication potential	kg (PO <sub>4</sub> ) <sup>3-</sup> eq	5.93E-03	3.55E-04	n/a	n/a	6.29E-03
Photochemical ozone creation potential	kg ethene eq	3.74E-03	1.03E-04	n/a	n/a	3.84E-03
Abiotic depletion potential (elements)	kg Sb eq	8.19E-05	2.65E-07	n/a	n/a	8.21E-05
Abiotic depletion potential (fossil fuels)	MJ	9.91E+01	3.72E-01	n/a	n/a	9.95E+01

#### Resource use (per 1 m<sup>2</sup> of Bluedec<sup>®</sup> A2)

Parameter	Unit	Product Stage	Construction Stage	Use Stage	End of Life Stage	Total
Renewable primary energy excluding renewable primary energy resources used as raw materials	MJ	1.16E+01	4.09E-02	n/a	n/a	1.17E+01
Renewable primary energy resources used as raw materials	MJ	3.16E+00	2.62E-03	n/a	n/a	3.16E+00
Total use of renewable primary energy resources (primary energy and primary energy resources used as raw materials)	MJ	1.48E+01	4.35E-02	n/a	n/a	1.48E+01
Non-renewable primary energy excluding non-renewable primary energy resources used as raw materials	MJ	2.31E+02	3.90E+00	n/a	n/a	2.35E+02
Non-renewable primary energy resources used as raw materials	MJ	0.00E+00	0.00E+00	n/a	n/a	0.00E+00
Non-renewable primary energy sources (primary energy and primary energy sources used as raw materials)	MJ	2.31E+02	3.90E+00	n/a	n/a	2.35E+02
Secondary material	kg	0.00E+00	0.00E+00	n/a	n/a	0.00E+00
Renewable secondary fuels	MJ	9.44E-02	1.16E-03	n/a	n/a	9.56E-02
Non-renewable secondary fuels	MJ	0.00E+00	0.00E+00	n/a	n/a	0.00E+00
Use of net fresh water	m³	8.00E-02	7.72E-04	n/a	n/a	8.07E-02

#### Waste categories (per 1 m<sup>2</sup> of Bluedec<sup>®</sup> A2)

Parameter	Unit	Product Stage	Construction Stage	Use Stage	End of Life Stage	Total
Hazardous waste disposed	kg	1.22E-01	0.00E+00	n/a	n/a	1.22E-01
Non-hazardous waste disposed (total for life cycle inc. installation materials)	kg	7.95E-03	0.00E+00	n/a	n/a	7.95E-03
Radioactive waste disposed	kg	0.00E+00	0.00E+00	n/a	n/a	0.00E+00

#### Output flows

(per 1  $m^2$  of Bluedec<sup> $\circ$ </sup> A2)

Parameter	Unit	Product Stage	Construction Stage	Use Stage	End of Life Stage	Total
Components for re-use	kg	0.00E+00	0.00E+00	n/a	n/a	0.00E+00
Materials for recycling	kg	0.00E+00	0.00E+00	n/a	n/a	0.00E+00
Materials for energy recovery	kg	1.96E-02	0.00E+00	n/a	n/a	1.96E-02
Exported energy	MJ	0.00E+00	0.00E+00	n/a	n/a	0.00E+00

## 6 | LCA: Interpretation

## Relative contributions of different life cycle stages to the total environmental impacts per 1 m<sup>2</sup> of Bluedec<sup>®</sup> (White/Grey) or A2

The production stage of the process dominates the environmental impacts. Transport from the USA production facility to the construction site in Europe contributes less than 2% towards the global warming potential associated with the product. The process is a net producer of ethanol and credits for this production are taken into account where appropriate.

# 7 | Requisite evidence

#### Formaldehyde and VOC emissions

Measuring agency: Finnish institute of occupational health

Test report, date: Report number 120820, 1<sup>st</sup> December 2009.

#### **VOC** emissions

Name	Value	Unit
Overview of results (28 days)	0	μg/m³
TVOC (C6-C16)	0	μg/m³
Sum SVOC (C16-C22)	0	μg/m³
R (dimensionless)	0	-
VOC without NIK	0	μg/m³
Carcinogenic substances	0	μg/m³

## 8 References

#### PCR

The International EPD<sup>®</sup> System PCR 2012:01 version 1.2 for Construction Products and CPC 54 construction services.

The International EPD<sup>®</sup> System PCR 2014:13 Version 1.0 for Product Group: Multiple UN CPC Codes, Insulation Materials.

#### EN826:2013

Thermal insulating products for building applications – Determination of compressive behaviour.

#### EN 12086:2013

Thermal insulating products for building applications – Determination of water vapour transmission properties.

#### EN 12667:2001

Thermal performance of building materials and products – Determination of thermal resistance by means of guarded hot plate and heat flow meter methods – Products of high and medium thermal resistance.

#### EN 13501-1:2007 + A1:2009

Fire classification of construction products and building elements – Part 1: Classification using data from reaction to fire tests.

#### EN 15804:2012 + A1 2013

Sustainability of construction works – Environmental Product Declarations – Core rules for the product category of construction products.

#### ISO 9001:2008 Quality management systems.

. . .

#### ISO 14001:2004

Environmental management systems.

#### ISO 14020:2001

Environmental labels and declarations – General principles

#### ISO 14025:2011

Environmental labels and declarations – Type III environmental declarations – Principles and procedures.

#### EN 14040:2006

Environmental management – Life cycle assessment – Principles and framework.

#### EN 14044:2006

Environmental management – Life cycle assessment – Requirements and guidelines.

#### ISO 21930:2007

Sustainability in building construction – Environmental declaration of building products.

The International EPD System (2013). General Programme Instructions for the International EPD® System. Version 2.01, dated 2013-09-18.